

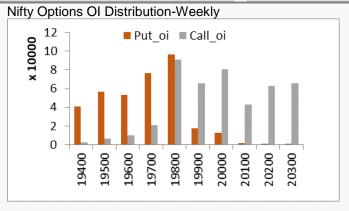
Daily Derivative Report

13TH Oct 2023

Nifty Futures \	View
Nifty Active Futures	19844.00
Nifty Active Futures OI	96,89,100
Change in OI	36650
Premium / Discount	50.00
Inference	Short Build up

Volatility	
India VIX Index	10.69
Nifty ATM Call IV	9.94
Nifty ATM Put IV	10.03
PCR Index Options	1.05
PCR F&O Total	1.03

BankNifty Futures V	'iew
BankNifty Active Futures	44748.00
BankNifty Active Futures OI	20,90,040
Change in OI	-73215
Premium / Discount	149.00
Inference	Short Covering



HIGHLIGHTS:

Nifty futures yesterday closed at 19844 on a negative note with 0.38% Increase in the open interest indicating Short Build Up.

Nifty Futures yesterday closed at a premium of 50 points compared to it's previous day premium of 39 points.

BankNifty yesterday closed at 44748 on a positive note with 3.38% Decrease in open interest indicating Short Covering.

BankNifty Futures yesterday closed at a premium of 149 points compared to its previous day premium of 169 points.

In Yesterday Trading Session FII's

Bought Index Futures to the tune of 253 CR, Sold Index Option worth 29951 CR

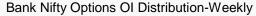
Sold Stock Futures to the tune of 1064 CR

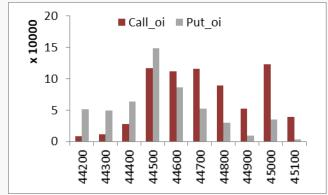
Net Sellers in the derivative segment to the tune of 31234 crores.

While in Cash Segment

FII Sold 1863 CR & DII Bought 1532 CR

India VIX index is at 10.69 v/s 10.98 ATM CE IV 9.94 & PE IV 10.03





Yesterday Index options PCR is at 1.05 as compared to 1.22

Nifty Put options OI distribution shows that 19800 has highest OI concentration followed by 19700 & 19500 which may act as support for current expiry.

Nifty Call strike 19800 followed by 19900 witnessed significant OI concentration and may act as resistance for current expiry.

BankNifty Put options OI distribution shows that 44500 has highest OI concentration followed 44200 which may act as support for current expiry.

BankNifty Call strike 44500 followed by 45000 witnessed significant OI concentration and may act as resistance for current expiry.

SECURITIES IN BAN PERIOD: BALRAMCHINI, BHEL, DELTACORP HINDCOPPER, IBULHSGFIN, INDIACEM, L&TFH, MANAPPURAM PNB, SUNTV

Stock Futures - Long Build

Symbol	Fut Price	% Chg	Open Interest	% Chg
BOSCHLTD	20503.30	4.00%	126650.00	13.95%
MARUTI	10624.90	1.65%	2907200.00	13.63%
SUNTV	640.75	2.58%	10132500.00	11.05%
NATIONALUM	100.20	4.21%	68370000.00	10.22%

Stock Futures - Short Build Up

Symbol	Fut Price	% Chg	Open Interest	% Chg
DELTACORP	141.75	-1.08%	16038400.00	33.15%
TCS	3540.25	-2.08%	12664400.00	15.37%
INFY	1461.60	-1.51%	25207600.00	14.96%
ZYDUSLIFE	596.60	-0.74%	8064000.00	10.13%



Nifty 50 Open Interest (OI) Dashboard

HIGHES	ST OPEN INTER	REST IN NIFT	TY 50 - STC	CKS CE & P	<u>E</u>
NIFTY 50	CE STRIKE	CE OI	СМР	PE Strike	PE OI
ADANIENT	2600	1108500	2518.35	2000	713400
ADANIPORTS	850	1983200	817.8	800	1717600
APOLLOHOSP	5100	311000	5003.85	5000	149500
ASIANPAINT	3400	1134400	3172.8	3000	414400
AXISBANK	1020	1770000	1020.55	1000	1270000
BAJAJ-AUTO	5200	210000	5130.9	5000	110000
BAJAJFINSV	1700	557500	1637	1600	607500
BAJFINANCE	8500	427250	8050.8	8000	280750
BHARTIARTL	960	3574850	951.65	940	1225500
BPCL	400	3434400	349.75	340	1634400
BRITANNIA	4600	412400	4565.1	4500	122000
CIPLA	1200	1138800	1163.3	1160	488800
COALINDIA	300	9752400	307.6	280	10794000
DIVISLAB	3800	313600	3761.3	3700	93800
DRREDDY	5600	213000	5554.9	5400	74375
EICHERMOT	3500	377650	3509.2	3300	138600
GRASIM	2000	567150	2004.8	1900	244625
HCLTECH	1300	2083200	1213.65	1200	1993600
HDFCBANK	1600	8349000	1553.05	1500	3150950
HDFCLIFE	650	1189100	627.6	620	625900
HEROMOTOCO	3100	469500	3090.05	3000	274800
HINDALCO	500	3036600	486.55	450	961800
HINDUNILVR	2520	1083600	2565.05	2500	825600
ICICIBANK	1000	4069100	956.45	950	2086700
INDUSINDBK	1440	1103500	1430.65	1400	1077000

HIGHE	ST OPEN INTE	REST IN NIF	TY 50 - STC	CKS CE & P	E
NIFTY 50	CE STRIKE	CE OI	СМР	PE Strike	PE OI
INFY	1500	5293600	1461.6	1400	2544000
ITC	450	6614400	452.05	440	4281600
JSWSTEEL	800	1256850	786.85	750	930150
KOTAKBANK	1800	1722400	1769.5	1800	618800
LT	3100	802800	3094.4	3000	622200
LTIM	5500	138900	5176.6	5000	89250
M&M	1600	1743000	1570.85	1500	701400
MARUTI	11000	537500	10624.9	10000	250600
NESTLEIND	23000	30720	23176.9	22000	18280
NTPC	250	12363000	242.1	230	2928000
ONGC	185	22514800	184.9	180	2656500
POWERGRID	200	5673600	201.4	200	2617200
RELIANCE	2400	5100750	2354.6	2300	2350250
SBILIFE	1400	468750	1317.85	1300	230250
SBIN	600	19467000	588.2	550	4122000
SUNPHARMA	1200	1208900	1131.55	1100	480900
TATACONSUM	900	2402100	895.35	870	793800
TATAMOTORS	650	6010650	639.7	600	3005325
TATASTEEL	130	28704500	126.3	120	9977000
TCS	3600	2526475	3540.25	3500	1109500
TECHM	1300	1395600	1201.25	1200	723600
TITAN	3300	910875	3289.8	3200	439125
ULTRACEMCO	8500	117000	8368.45	8000	76200
UPL	650	1956500	622.9	600	1023100
WIPRO	450	2725500	418.75	400	2916000

Participant wise Change in Open Interest for Today.

FII	TODAY	PREV DAY	NET	Net 1 Day Ago	DII	TODAY	PREV DAY	NET	Net 1 Day Ago
INDEX FUT	3146	11881	-50059	-53205	INDEX FUT	-522	-387	-17175	-16653
INDEX CALL	-56239	142493	-6930	49309	INDEX CALL	0	0	0	0
INDEX PUT	-46160	167187	-17696	28464	INDEX PUT	2133	-12740	132321	130188
STK FUT	-16807	13749	-136045	-119238	STK FUT	-9941	-7487	-1632532	-1622591
CLIENTS	TODAY	PREV DAY	NET	Net 1 Day Ago	PRO	TODAY	PREV DAY	NET	Net 1 Day Ago
CLIENTS INDEX FUT	TODAY -7498	PREV DAY -15454	NET 50677	Net 1 Day Ago 58175	PRO INDEX FUT	TODAY 4874	PREV DAY 3960	NET 16557	Net 1 Day Ago 11683
					_				
INDEX FUT	-7498	-15454	50677	58175	INDEX FUT	4874	3960	16557	11683

Inference:

Bought 3,146 Lots of Index Future, Sold 56,239 Lots of Index Calls, Sold 46,160 Lots of Index Puts, Sold 16,807 Lots of Stock Future,

Daily Derivative Report

13TH Oct 2023

Disclosures:

The following Disclosures are being made in compliance with the SEBI Research Analyst Regulations 2014 (herein after referred to as the Regulations).

- 1. Axis Securities Ltd. (ASL) is a SEBI Registered Research Analyst having registration no. INH000000297. ASL, the Research Entity (RE) as defined in the Regulations, is engaged in the business of providing Stock broking services, Depository participant services & distribution of various financial products. ASL is a subsidiary company of Axis Bank Ltd. Axis Bank Ltd. is a listed public company and one of India's largest private sector bank and has its various subsidiaries engaged in businesses of Asset management, NBFC, Merchant Banking, Trusteeship, Venture Capital, Stock Broking, the details in respect of which are available on www.axisbank.com.
- 2. ASL is registered with the Securities & Exchange Board of India (SEBI) for its stock broking & Depository participant business activities and with the Association of Mutual Funds of India (AMFI) for distribution of financial products and also registered with IRDA as a corporate agent for insurance business activity.
- 3. ASL has no material adverse disciplinary history as on the date of publication of this report.
- 4. I/We, authors (Research team) and the name/s subscribed to this report, hereby certify that all of the views expressed in this research report accurately reflect my/our views about the subject issuer(s) or securities. I/We (Research Analyst) also certify that no part of my/our compensation was, is, or will be directly or indirectly related to the specific recommendation(s) or view(s) in this report. I/we or my/our relative or ASL or its Associate does not have any financial interest in the subject company. Also I/we or my/our relative or ASL or its Associates may have beneficial ownership of 1% or more in the subject company at the end of the month immediately preceding the date of publication of the Research Report. Since associates of ASL are engaged in various financial service businesses, they might have financial interests or beneficial ownership in various companies including the subject company/companies mentioned in this report. I/we or my/our relative or ASL or its associate does not have any material conflict of interest. I/we have not served as director / officer,employee, etc. in the subject company in the last 12-month period.

Research Team

Sr. No	Name	Designation	E-mail
1	Rajesh Palviya	Technical & Derivative Analyst - (Head)	rajesh.palviya@axissecurities.in
2	Rahil Vora	Derivative Analyst	rahil.vora@axissecurities.in
3	Hemang.Gor	Derivative Analyst	hemang.gor@axissecurities.in

- 5. ASL or its Associates has not received any compensation from the subject company in the past twelve months. I/We or ASL or its Associate has not been engaged in market making activity for the subject company.
- 6. In the last 12-month period ending on the last day of the month immediately preceding the date of publication of this research report, ASL or any of its associates may have:
 - i. Received compensation for investment banking, merchant banking or stock broking services or for any other services from the subject company of this research report and / or;
 - ii. Managed or co-managed public offering of the securities from the subject company of this research report and / or;
 - iii. Received compensation for products or services other than investment banking, merchant banking or stock broking services from the subject company of this research report;

ASL or any of its associates have not received compensation or other benefits from the subject company of this research report or any other third-party in connection with this report.

Term& Conditions:

This report has been prepared by ASL and is meant for sole use by the recipient and not for circulation. The report and information contained herein is strictly confidential and may not be altered in any way, transmitted to, copied or distributed, in part or in whole, to any other person or to the media or reproduced in any form, without prior written consent of ASL. The report is based on the facts, figures and information that are considered true, correct, reliable and accurate. The intent of this report is not recommendatory in nature. The information is obtained from publicly available media or other sources believed to be reliable. Such information has not been independently verified and no guaranty, representation of warranty, express or implied, is made as to its accuracy, completeness or correctness. All such information and opinions are subject to change without notice. The report is prepared solely for informational purpose and does not constitute an offer document or solicitation of offer to buy or sell or subscribe for securities or other financial instruments for the clients. Though disseminated to all the customers simultaneously, not all customers may receive this report at the same time. ASL will not treat recipients as customers by virtue of their receiving this report.

Daily Derivative Report

13TH Oct 2023

Disclaimer:

Nothing in this report constitutes investment, legal, accounting and tax advice or a representation that any investment or strategy is suitable or appropriate to the recipient's specific circumstances. The securities and strategies discussed and opinions expressed, if any, in this report may not be suitable for all investors, who must make their own investment decisions, based on their own investment objectives, financial positions and needs of specific recipient.

This report may not be taken in substitution for the exercise of independent judgment by any recipient. Each recipient of this report should make such investigations as it deems necessary to arrive at an independent evaluation of an investment in the securities of companies referred to in this report (including the merits and risks involved), and should consult its own advisors to determine the merits and risks of such an investment. Certain transactions, including those involving futures, options and other derivatives as well as non-investment grade securities involve substantial risk and are not suitable for all investors. ASL, its directors, analysts or employees do not take any responsibility, financial or otherwise, of the losses or the damages sustained due to the investments made or any action taken on basis of this report, including but not restricted to, fluctuation in the prices of shares and bonds, changes in the currency rates, diminution in the NAVs, reduction in the dividend or income, etc. Past performance is not necessarily a guide to future performance. Investors are advise necessarily a guide to future performance. Investors are advised to see Risk Disclosure Document to understand the risks associated before investing in the securities markets. Actual results may differ materially from those set forth in projections. Forward-looking statements are not predictions and may be subject to change without notice.

ASL and its affiliated companies, their directors and employees may; (a) from time to time, have long or short position(s) in, and buy or sell the securities of the company(ies) mentioned herein or (b) be engaged in any other transaction involving such securities or earn brokerage or other compensation or act as a market maker in the financial instruments of the company(ies) discussed herein or act as an advisor or investment banker, lender/borrower to such company(ies) or may have any other potential conflict of interests with respect to any recommendation and other related information and opinions. Each of these entities functions as a separate, distinct and independent of each other. The recipient should take this into account before interpreting this document.

ASL and / or its affiliates do and seek to do business including investment banking with companies covered in its research reports. As a result, the recipients of this report should be aware that ASL may have a potential conflict of interest that may affect the objectivity of this report. Compensation of Research Analysts is not based on any specific merchant banking, investment banking or brokerage service transactions. ASL may have issued other reports that are inconsistent with and reach different conclusion from the information presented in this report.

Neither this report nor any copy of it may be taken or transmitted into the United State (to U.S. Persons), Canada, or Japan or distributed, directly or indirectly, in the United States or Canada or distributed or redistributed in Japan or to any resident thereof. If this report is inadvertently sent or has reached any individual in such country, especially, USA, the same may be ignored and brought to the attention of the sender. This report is not directed or intended for distribution to, or use by, any person or entity who is a citizen or resident of or located in any locality, state, country or other jurisdiction, where such distribution, publication, availability or use would be contrary to law, regulation or which would subject ASL to any registration or licensing requirement within such jurisdiction. The securities described herein may or may not be eligible for sale in all jurisdictions or to certain category of investors.

The Disclosures of Interest Statement incorporated in this document is provided solely to enhance the transparency and should not be treated as endorsement of the views expressed in the report. The Company reserves the right to make modifications and alternations to this document as may be required from time to time without any prior notice. The views expressed are those of the analyst(s) and the Company may or may not subscribe to all the views expressed therein.

Copyright in this document vests with Axis Securities Limited.

Axis Securities Ltd, Unit No.1001, 10th Floor, Level-6, Q2 Building, Aurum, Q Parc, Plot No. 4/1, TTC, Thane – Belapur Road, Ghansoli, Navi Mumbai. – 400 710.Compliance Officer: Anand Shaha, Email: compliance.officer@axisdirect.in, Tel No: 022-42671582. SEBI-Portfolio Manager Reg. No. INP000000654



